



# Side of Pole/Wall Mount Bracket (For use with Solarland SLP010 – SLP040 Panels)

## **SLB-0112**

info@solarland.com www.solarlandusa.com



# Side of Pole/Wall Mount Bracket (For use with Solarland SLP010 – SLP040 Panels) SLB-0112

The Solarland<sup>®</sup> SLB-0112 has been specifically designed to be used with the Solarland<sup>®</sup> SLP Series panels ranging in size from 10W – 40W. This simple fixed bracket provides a safe and secure mount to a pole, wall, fence or any flat surface.

#### Specifications

Mounting Type	Side of Pole/Wall Mount	
Module Type	Specifically designed to work with Solarland SLP series panels, but can be adapted for use with other panels	
Number of Modules	Mounts 1 Panel	
Setting Angle	0°~90°	
Wind Load	Designed to withstand wind speeds of 90mph	
Snow Loading	1.1kN/m²	
Warranty	5 Years	

### **Components and Parts**

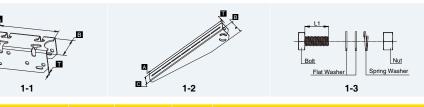
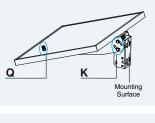
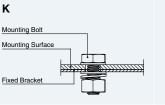


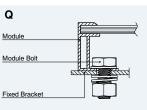
Diagram	Component	Material	Surface Treatment	Quantity	Dimensions
1-1	Fixed Bracket	5052AI	N/A	1	A=160mm[6.30in.],B=69mm[2.72in.],
					C=66mm[2.60in.],T=3mm[0.12in.]
1-2	Tilt Arm 5052A	EDEDAL	N/A	1	A=550mm[21.65in.],B=82mm[3.23in.],
		5052AI	IN/A		C=76mm[2.99in.],T=3mm[0.12in.]
1-3	Module Bolt	AISI304	N/A	2	M8X20[0.79in.]
	Mounting Bolt	AISI304	N/A	4	M8X20[0.79in.]

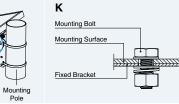
\*Note: U-Bolt is NOT provided with the kit!

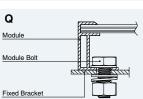
### **Mounting Diagram**











#### Note:

When using this kit with another brand of panel you may need to change the module bolts (1-2) to suit the mounting holes on the panel.